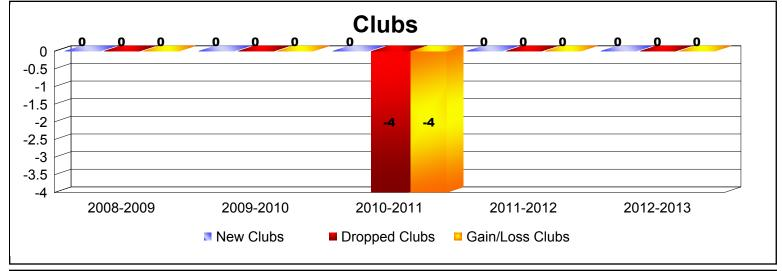
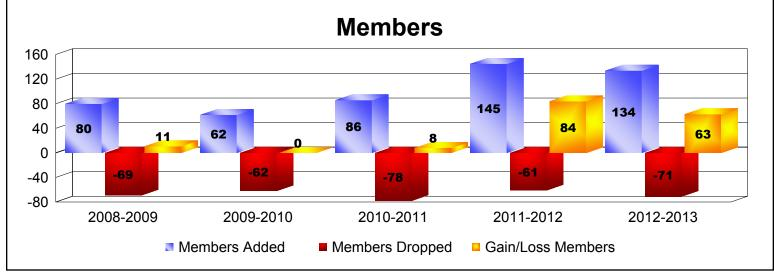
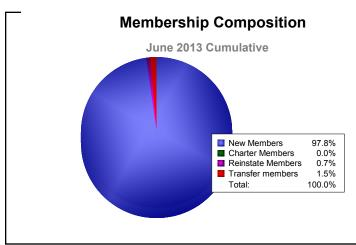
District J 1

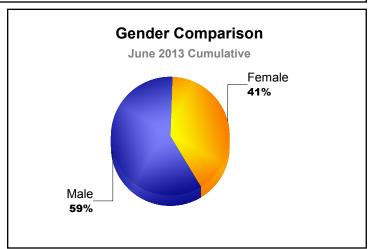
As of June 2013 Cumulative

Year	New Clubs	Dropped Clubs	Gain/ Loss Clubs	New Members	Charter Members	Reinstate Members	Transfer Members	Total Member Added	Total Members Dropped	Gain/ Loss Members
2008-2009	0	0	0	62	0	12	6	80	-69	11
2009-2010	0	0	0	48	0	5	9	62	-62	0
2010-2011	0	-4	-4	81	0	1	4	86	-78	8
2011-2012	0	0	0	141	0	1	3	145	-61	84
2012-2013	0	0	0	131	0	1	2	134	-71	63
Average	0	-1	-1	93	0	4	5	101	-68	33









MBR0065 Page 1 of 1 9/12/2013 11:21:43AM